



Time-based ray tracing forwarding in dense nanonetworks

(accepted at AINA 2023)

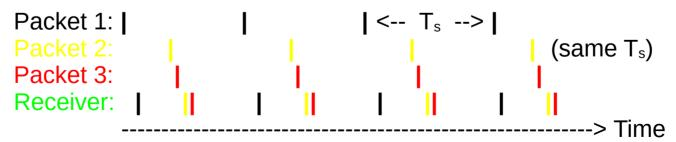
Eugen Dedu, Masoud Asghari

Univ. Franche-Comté, FEMTO-ST Institute, CNRS Montbéliard, France http://eugen.dedu.free.fr

GdR RSD, Lyon, 26-27/01/2023


Context: nanonetworks, TS-OOK modulation

- Nanonetworks are networks whose nodes are nanometric (<10 μm), and can be dense
- In TS-OOK modulation, bits are sent at T_s interval, e.g. bits of packet 1 are sent at x, $x+T_s$, $x+2T_s$, $x+3T_s$ etc., i.e. at the same time slot x (modulo T_s)
- Receiver reads at the same T_s interval (and with a short *delay* compared to sender), thus grouping incoming bits into packets, e.g. bits received at y, $y+T_s$, $y+2T_s$ etc. (i.e. the same time slot y) are grouped in one packet



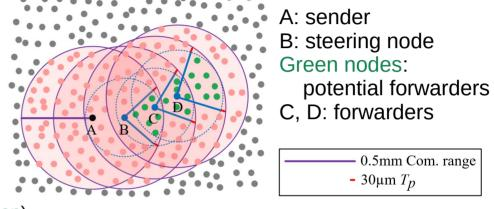
Problem and contributions

- Can we improve multi-hop routing by using bit reception times?
- It is the first time bit reception time and signal propagation duration are used to construct a quasistraight multi-hop path
- Based on this path, we propose a ray tracing forwarding to reduce the number of forwarders
- We implement it, evaluate it, and compare it with related protocols



Ray tracing forwarding principle


- B has just received the bits from a packet, in time slot x (modulo T_s): x, $x+T_s$, $x+2T_s$ etc.
- B forwards it at the same time slot x, i.e. at y+x, $y+x+T_s$, $y+x+2T_s$ etc., where y is a delay
- => nodes on right of B (collinear) receive both packets at the same time slot
- Because the time slot is non null, the two
 packets are received in the same time slot
 also by nodes close to collinear nodes (shown in green)



- Nodes having received the first two copies of the same packet in the same time slot are potential forwarders
- Potential forwarders choose a random backoff, and the one with the smallest backoff forwards the packet
- Nodes having received a third copy of the same packet unselect themselves as forwarders (because packet has propagated)
- Note: the ray tracing method does not make any assumption!

Evaluation


- BitSimulator:
 - implements nanonetworks' peculiarities and TS-OOK
 - highly scalable (e.g. 20 000 nodes)
 - has a visualiser software
- Scenario: network is a rectangular strip, 5002 nodes, 218 neighbours/node
- Full reproducibility Web page



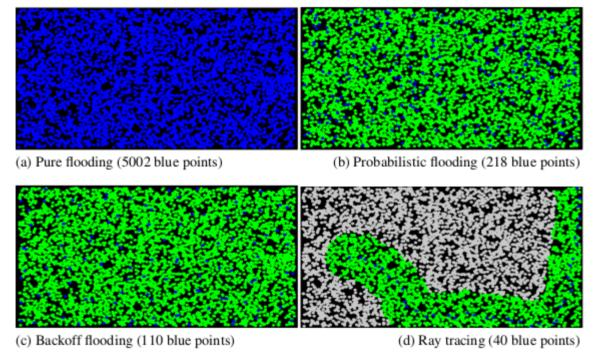
Evaluation – features

 Quasilinear forwarding

 Auto-deviation at borders

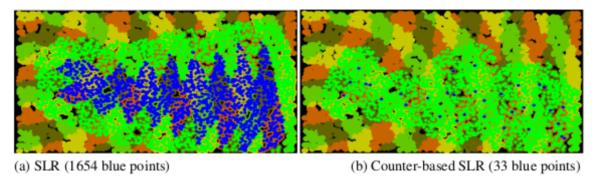



Evaluation – comparison with related coordinate-free methods



Conclusion: ray tracing method needs fewer forwarders
than the other methods
Ray tracing forwarding in dense nanonets

Evaluation – comparison with related coordinate-based methods





(c) Ray tracing (29 blue points)

Conclusion: ray tracing method needs fewer forwarders

Comparison with related work

- Geoforwarding protocols using GPS or triangulation unusable at this tiny node size (μm)
- Straight-line routing protocol assumes that nodes are able to determine the distance to transmitter using signal strength inappropriate for the short distances between nanonodes, and for nanonodes' basic receivers (pulse either received, or not)
- Stateless Linear-path Routing (SLR) needs a coordinate system and has a high redundancy

Conclusions and perspectives

- Bit reception time can be used for routing
- Ray tracing forwarding features: quasilinear forwarding and autodeviation at borders
- It uses fewer forwarders than the other related methods
- Perspectives:
 - less dense and denser scenarios
 - choose steering node automatically based on desired direction
 - improve deviation